

SELL THE PLAN

AN INTEGRATED APPROACH TO SUSTAINABLE, PROFITABLE GROWTH

Doug MacDonald

Executive Vice-President and Chief Marketing Officer



Forward-looking statements

Certain statements included in the Investor Day presentations constitute "forward-looking statements" within the meaning of the United States Private Securities Litigation Reform Act of 1995 and under Canadian securities laws, relating, but not limited to, statements with respect to CN's operations, business opportunities and anticipated financial performance, including adjusted diluted earnings per share (EPS) growth, adjusted return on invested capital (ROIC), planned capital expenditures, programs and strategies and the related key assumptions. This forward-looking information also includes but is not limited to statements based on management's assessment and assumptions and publicly available information with respect to CN. By their nature, forward-looking statements involve risks, uncertainties and assumptions. CN cautions that its assumptions may not materialize and that current economic conditions render such assumptions, although reasonable at the time they were made, subject to greater uncertainty. Forward-looking statements may be identified by the use of terminology such as "believes", "anticipates", "assumes", "outlook", "plans", "targets" or other similar words.

2023 Key Assumptions

CN has made a number of economic and market assumptions in preparing its 2023 outlook. The Company continues to assume negative North American industrial production in 2023. For the 2022/2023 crop year, the grain crop in Canada was above its three-year average (or in line when excluding the significantly lower 2021/2022 crop year) and the U.S. grain crop was in line with its three-year average. The Company continues to assume that the 2023/2024 grain crops in Canada and the U.S. will be in line with their respective three-year averages (excluding the significantly lower 2021/2022 crop year in Canada). CN assumes continued pricing above rail inflation upon contract renewals. CN assumes that in 2023, the value of the Canadian dollar in U.S. currency will be approximately \$0.75, and now assumes the average price of crude oil (West Texas Intermediate) will be approximately US\$80 per barrel (compared to its January 24, 2023 assumption of being in the approximately US\$75 - US\$80 range per barrel).

2024-2026 Key Assumptions

CN has made a number of economic and market assumptions in preparing its three-year financial perspective. CN assumes that the North American industrial production will increase by approximately two percent annually over the next three years. CN assumes continued pricing above rail inflation. CN assumes that the value of the Canadian dollar in U.S. currency will be approximately \$0.75 and that the average price of crude oil (West Texas Intermediate) will be approximately US\$80 per barrel during this period.

Forward-looking statements are not guarantees of future performance and involve risks, uncertainties and other factors which may cause actual results, performance or achievements implied by such statements. Accordingly, readers are advised not to place undue reliance on forward-looking statements. Important risk factors that could affect the forward-looking statements in these presentations include, but are not limited to, general economic and business conditions, including factors impacting global supply chains such as pandemics and geopolitical conflicts and tensions; the business opportunities referred to in these presentations may not fully materialize; industry competition; inflation, currency and interest rate fluctuations; changes in fuel prices; legislative and/or regulatory developments; compliance with environmental laws and regulations; actions by regulators; increases in maintenance and operating costs; security threats; reliance on technology and related cybersecurity risk; trade restrictions or other changes to international trade arrangements; transportation of hazardous materials; various events which could disrupt operations, including illegal blockades of rail networks, and natural events such as severe weather, droughts, fires, floods and earthquakes; climate change; labor negotiations and disruptions; environmental claims; uncertainties of investigations, proceedings or other types of claims and litigation; risks and liabilities arising from derailments; timing and completion capital programs; the availability of and cost competitiveness of renewable fuels and the development of new locomotive propulsion technology; and other risks detailed from time to time in reports filed by CN with securities regulators and available on CN's website, for a description of major risk factors relating to CN.

Forward-looking statements reflect information as of the date on which they are made. CN assumes no obligation to update or revise forward-looking statements to reflect future events, changes in circumstances, or changes in beliefs, unless required by applicable securities laws. In the event CN does update any forward-looking statement, no inference should be made that CN will make additional updates with respect to that statement, related matters, or any other forward-looking-statement. Information contained on, or accessible through, our website is not part of these presentations.

Caution Regarding Non-GAAP Measures

CN reports its financial results in accordance with United States generally accepted accounting principles (GAAP). CN also uses non-GAAP measures in the Investor Day presentations that do not have any standardized meaning prescribed by GAAP, including adjusted net income, adjusted diluted EPS, adjusted operating income and adjusted operating ratio (referred to as adjusted performance measures), adjusted ROIC, free cash flow and adjusted debt-to-adjusted EBITDA multiple. These non-GAAP measures may not be comparable to similar measures presented by other companies. These measures are defined and reconciled to the comparable GAAP measures on CN's website:

www.cn.ca/en/investors/financial-results

CN's 2023 full-year adjusted diluted EPS outlook and the 2024-2026 financial perspective exclude certain adjustments, which are expected to be comparable to adjustments made in prior years. However, management cannot individually quantify on a forward-looking basis the impact of these adjustments on its adjusted diluted EPS or ROIC because these items, which could be significant, are difficult to predict and may be highly variable. As a result, CN does not provide a corresponding GAAP measure for, or reconciliation to, its adjusted diluted EPS outlook or its ROIC outlook.



A Great, Three-Coast Network

3 coast access

7 major port connections

180 commodity types

10,030
origin-destination pairs
85%+
of traffic originates on CN



Broad market and geographic diversification

CN's Network Aligned to Tangible Growth

COMMODITIES











Forest Products

I Intermodal

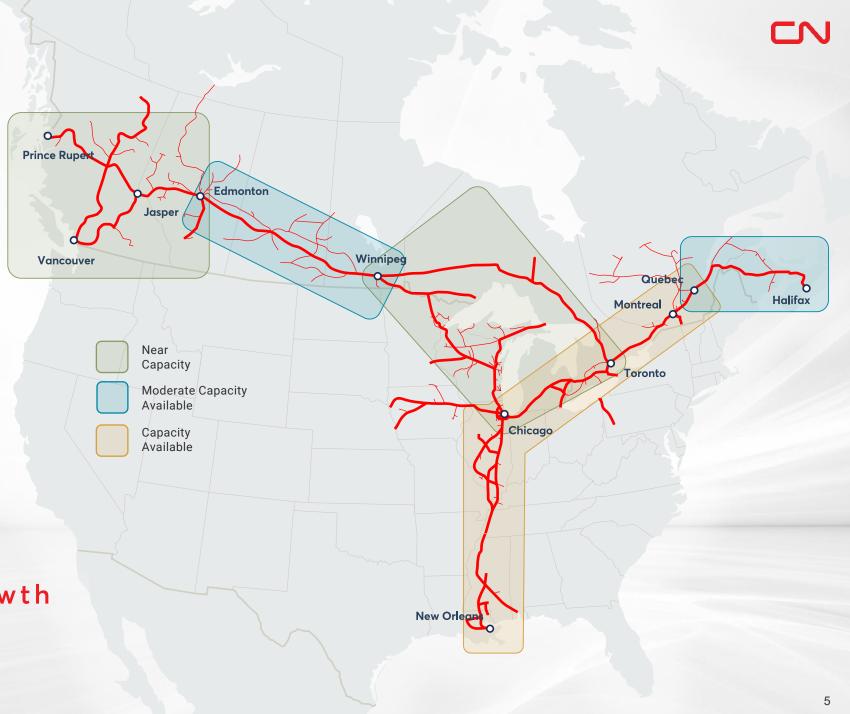


Industrial development concentrated in resource-rich north

New Disciplined Selling Approach

- Deepening relationships with customers
- Selling into capacity, with price as a lever
- Capacity expansions in-step with customer growth

Focused on driving growth to the bottom line





A Bright Future for Bulk Commodities

Growing export demand for Bulk commodities

- Technology-enabled grain yield improvement
- Bulk and containerized potash
- Export optionality

Timing capacity expansions to match volumes

- Loop track, double-track and siding projects
- Port terminal expansions tailored to customer needs







Large opportunity to fulfill global demand



Biofuels leading the way

- Oilseed crush plants
- Imported renewable diesels and jet fuels
- Ethanol

Adapting to new supply chains

- Better hopper car utilization
- Private cars
- Investments backstopped by customer commitments



New renewables capacity on CN lines



Partnering to Facilitate NGL Growth





Natural Gas Liquids opportunities

- Fractionator expansions
- Prince Rupert and Ferndale WA export supply chains
- Potential growth for the rest of the decade

Alberta Clean Energy ("ACE") terminal

- Central unit-train loading facility
- Reducing costs for customers

Unique win-win partnerships




CARLOAD GROWTH

POTENTIAL

15K to 20K annually

Accelerating CN's Fuels Strategy



Transload in Toronto ON under construction

Fueling Greater Toronto

- New Fuels Distribution Center
- CN matches global fuel surplus to ON deficit
- Imported Ethanol and Renewable Diesel


Growing rail footprint

- High-throughput rail terminal
- Large blocks simplify switching
- Complements jet fuel to Pearson Airport

Extending CN's leading fuel market share



Building New EV Supply Chains



Sayona Mine - Northern Quebec

POTENTIAL

50K to **55K** annually

Working with stakeholders to set up new supply chains

- Matchmaking producers and consumers
- New battery manufacturing and EV assembly plants

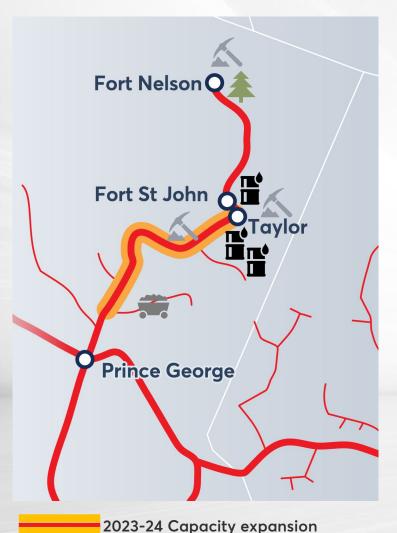
Making key investments to support growth

Yard expansions and more multi-levels

Combining CN's network and supply chain know-how



Promoting Growth in Northeast BC



CARLOAD GROWTH POTENTIAL 80K to 90K annually

Canadian LNG exports driving gas drilling activity

- Wisconsin frac sand and drill pipe
- NGL exports from new fractionators

Enabling Forest Products and Mining opportunities


Ties into planned capacity expansions

• Staged investment in sidings, yards, and bridges

Large growth opportunity – unique to CN



Disciplined, Scheduled Intermodal Service



Reliable Intermodal Service

Focus on scheduled operations


- Adding capacity, services and regional terminals
- Helping customers achieve their GHG emission reduction targets
- Leveraging technology to drive incremental efficiency and better service

All designed to take trucks off the road



Next Level Intermodal Network Expansion

UNIT GROWTH POTENTIAL 400K to 450K annually



Fairview Terminal at the Port of Prince Rupert

Port Terminal expansions

 Halifax, Contrecoeur, Vancouver, Prince Rupert, Mobile, New Orleans

Investing in inland capacity

• Milton ON Logistics Hub and Chicagoland

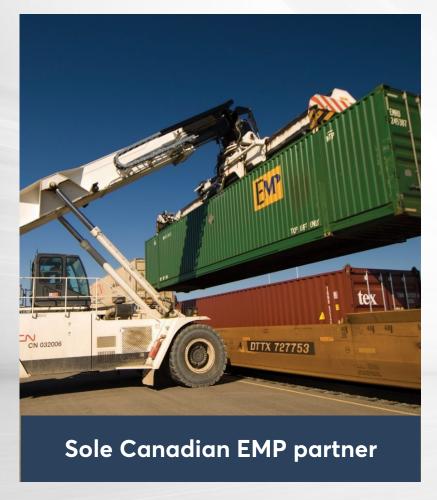
More interline partnerships

Building robust consumer-oriented supply chains



Creative Interline Partnerships to Grow US and Mexico Traffic

UNIT GROWTH POTENTIAL 65K to 70K annually





Introducing compelling products to compete with trucks



Solid, Diversified Pipeline of Opportunities

Disciplined approach to bringing on new business

Fulfilling customers' needs and expectations

KEY POTENTIAL CARLOAD GROWTH OPPORTUNITIES

+800K to +900K

annually by 2026

Confidence in our ability to grow faster than the economy

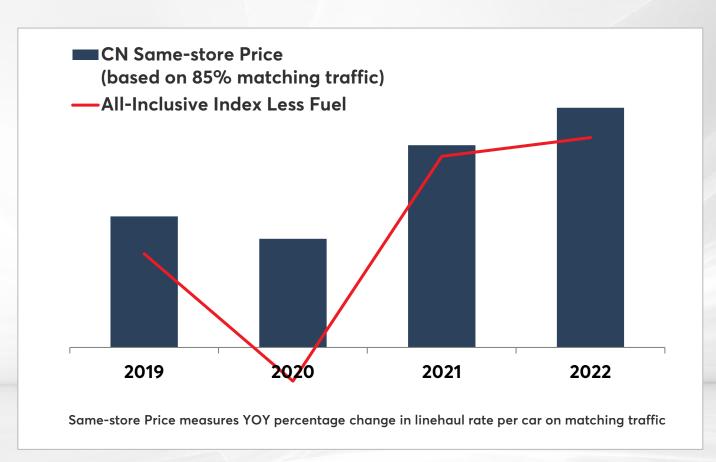


A Strong Track Record of Pricing Ahead of Inflation

Pricing to rail inflation+

Adjusting prices where the market has shifted

Funding capital investments to drive incremental growth



More reliable service creates value, supports better pricing



Bringing it to the Bottom Line

- Disciplined adherence to the scheduled operating plan
- Targeted investments timed with volume growth
- Every growth opportunity is coordinated throughout the company

